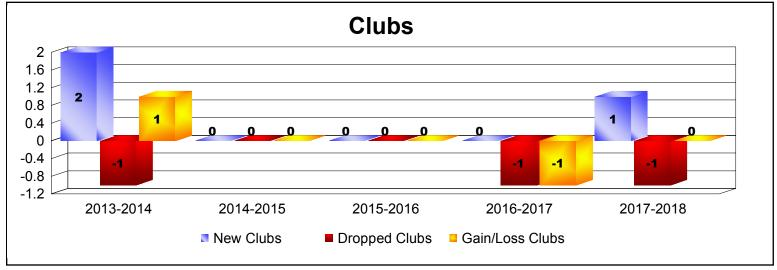
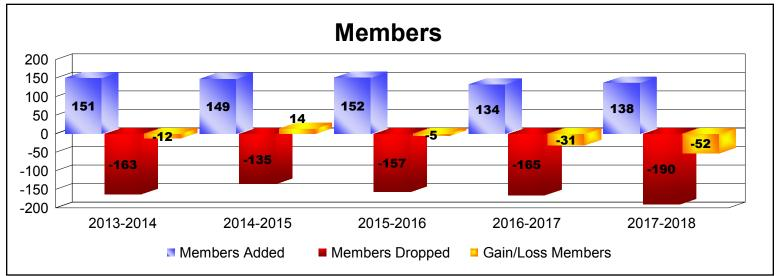
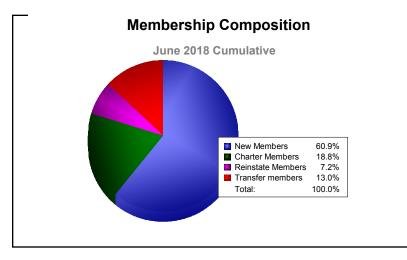
District 11 A2

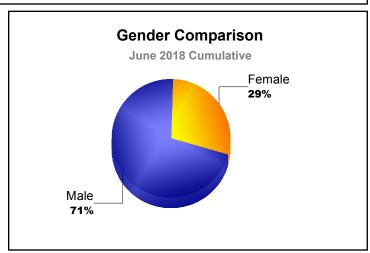
As of June 2018 Cumulative

Year	New Clubs	Dropped Clubs	Gain/ Loss Clubs	New Members	Charter Members	Reinstate Members	Transfer Members	Total Member Added	Total Members Dropped	Gain/ Loss Members
2013-2014	2	-1	1	86	46	7	12	151	-163	-12
2014-2015	0	0	0	131	5	7	6	149	-135	14
2015-2016	0	0	0	138	1	10	3	152	-157	-5
2016-2017	0	-1	-1	113	0	9	12	134	-165	-31
2017-2018	1	-1	0	84	26	10	18	138	-190	-52
Average	1	-1	0	110	16	9	10	145	-162	-17









MBR0065 Page 1 of 1 8/27/2018 9:21:01AM